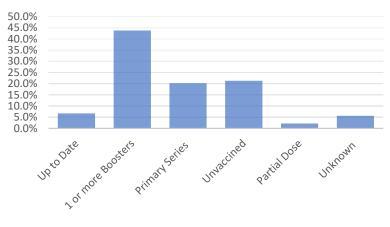


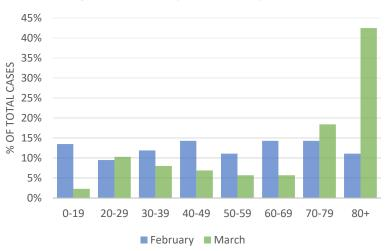
There has been a steady decline in COVID cases since December 2023





93% of cases were not up to date on their COVID vaccine

Less than 3% of cases reported in March were among those 0-19 years of age.



60.9% of reported COVID cases were residents or staff from a long-term care facility.

2 COVID hospitalizations

were reported in March.

0 COVID deaths occurred during the month of March.

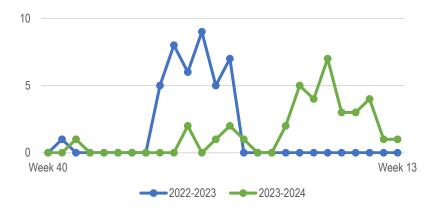


Influenza Flu Activity Summary

Sandusky County Public Health (SCPH) tracks seasonal influenza activity on a weekly basis throughout the year. SCPH monitors circulating flu issues and other related data sources and provides summaries of influenza activity from October (Week 40) through May (Week 20). The first week of the new calendar year is indicated by "Week 1." The following report is for flu activity beginning Week 49 (December 3rd) and ending Week 52 (December 30th).

2 positive Influenza A flu tests were reported from long term care facilities between Week 10-13

Influenza Associated Hospitalizations continute to decline



9 influenza associated hospitalizations

were reported between Week 10-13.

8 were for Influenza A

1 was for Influenza B

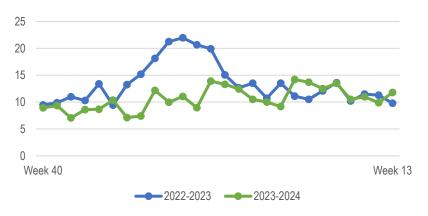
Median Age: 65 years old

Health Conditions Among Hospitalized Flu Cases

(Week 10-13)

- Respiratory Disorder 2
- Heart, Kidney, or Metabolic Disorder 4
 - Pregnant 0
 - Immunosuppressed 0
 - Multiple Underlying Conditions 3
 - None 0
 - Unknown 0

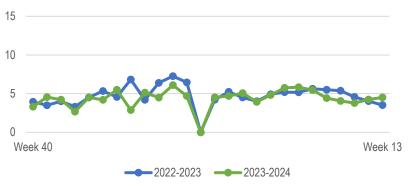




Influenza Like Illness (ILI) ED visits remain comparable to last flu season

School absenteeism rates remain comparable to last flu season

% of students absent due to illness



*Local school districts were not in session during week 52

Data Sources:

Epi Center, IMPACTSIIS, Northwest Ohio Hospitals, Ohio Disease Reporting System (ODRS), Sandusky County School Districts (voluntary), Sandusky County Long-Term Care Facilities, Physician Offices, and Urgent Cares (voluntary)

