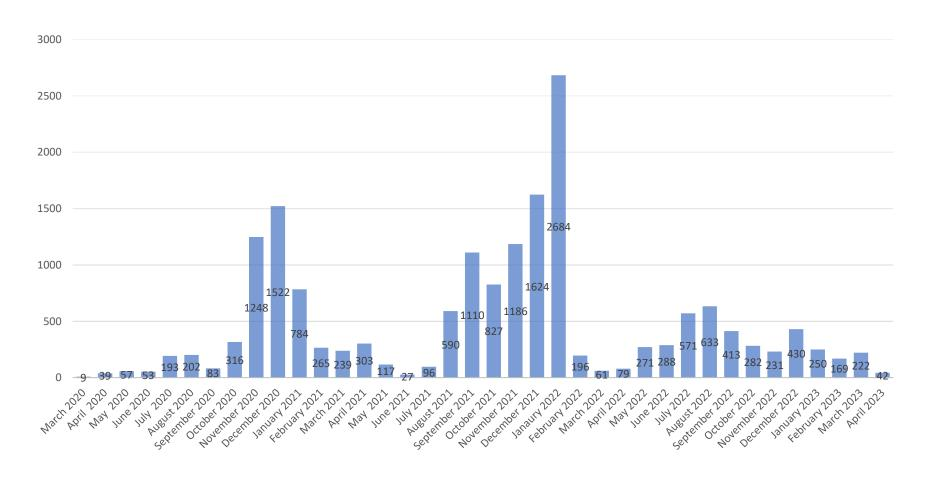
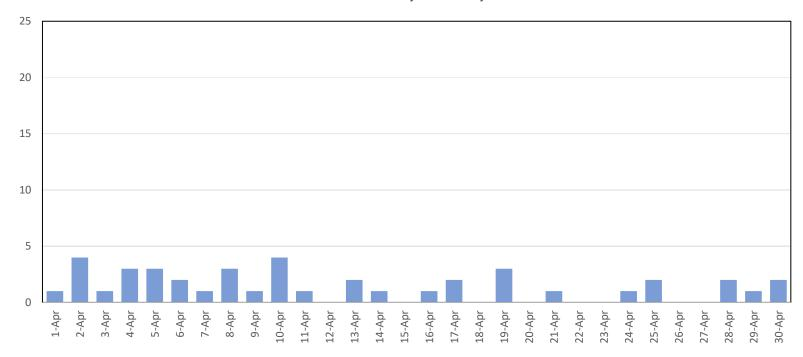
NUMBER OF COVID-19 CASES BY MONTH OF ONSET IN SANDUSKY COUNTY, OHIO; MARCH 2020 - APRIL 2023





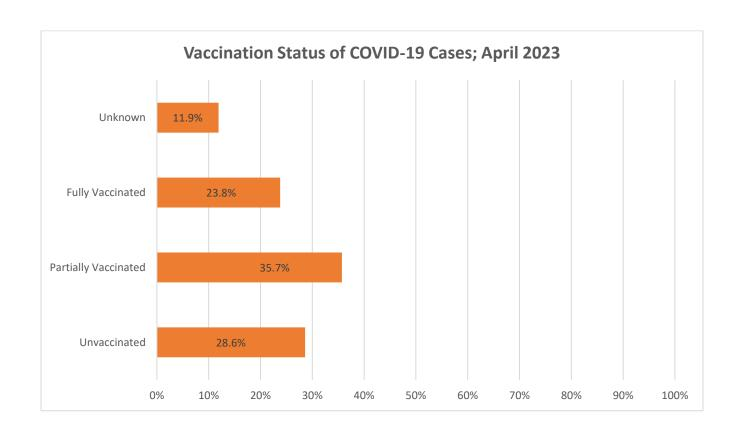
NUMBER OF COVID-19 CASES BY DAY OF ONSET IN SANDUSKY COUNTY, OHIO; APRIL 2023





Total New Cases	Fully Vaccinated Cases Partially Vaccinated Cases		Unvaccinated	Unknown	
42	10	15	12	5	

(Fully vaccinated = received a primary series AND all recommended boosters according to age)





Total New Hospitalizations	Hospitalized (Fully Vaccinated)	Hospitalized (Partially Vaccinated)	Hospitalized (Unvaccinated)	Total New Deaths	Deaths (Fully Vaccinated)	Deaths (Partially Vaccinated)	Deaths (Unvaccinated)
0	0	0	0	1 Age Group:	0	0	1
				80+ years			

COVID-19 CASES BY AGE GROUP SANDUSKY COUNTY, OHIO; APRIL 2023

